







HAJMOLA°

Investor Presentation

February 2024















Swad Sugandh ka Raja





Agenda



Dabur - Brief Overview



FY23 & Q3 FY24 Performance Overview




Strategic Pillars



Agenda



Dabur - Brief Overview

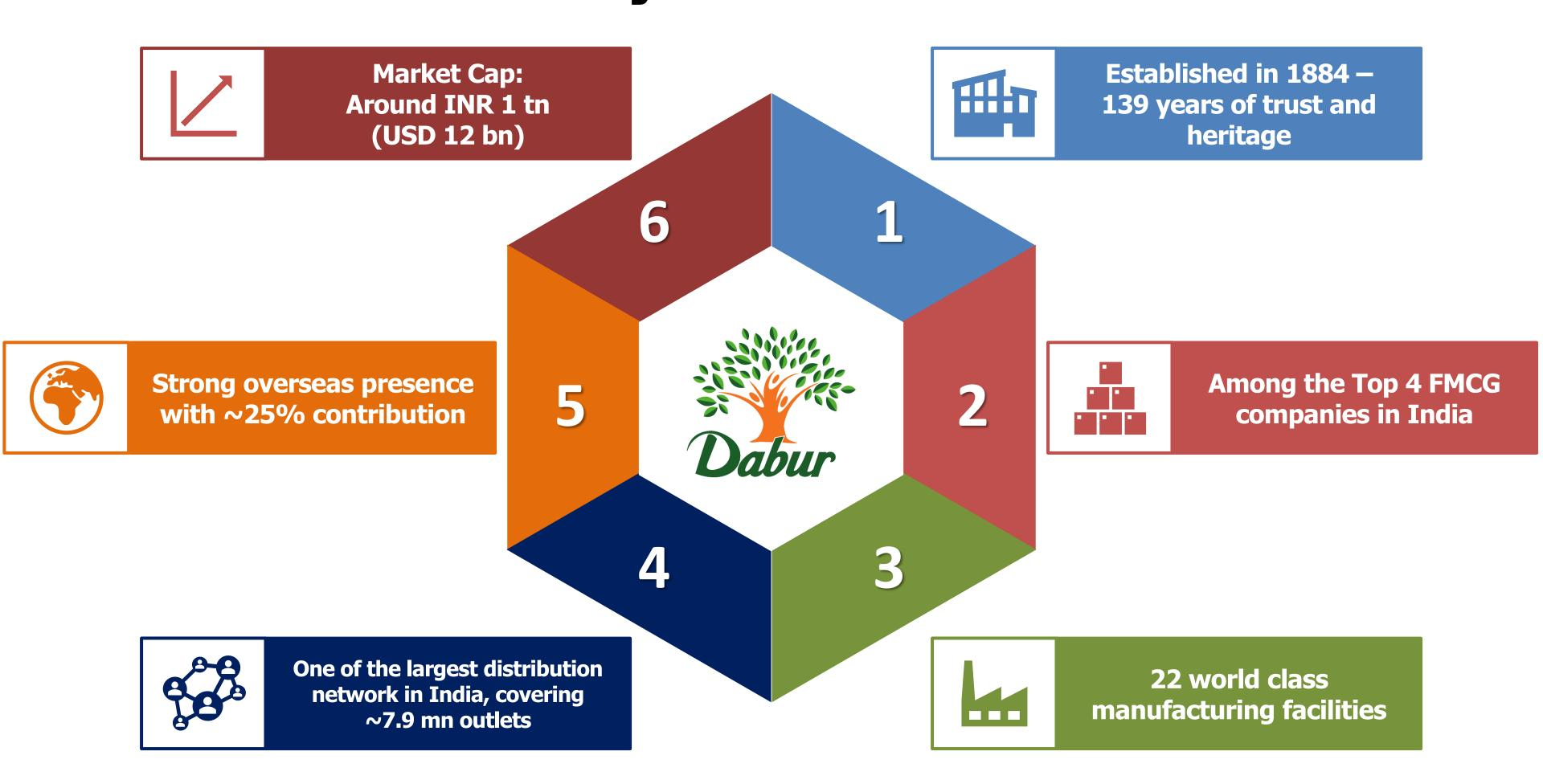


FY23 & Q3 FY24
Performance Overview



Strategic Pillars

Dabur – A Leader in Ayurveda and Natural Healthcare



Manufacturing Presence in India

Manufacturing facilities in India



Manufacturing
Presence in
Overseas Markets

Owned
Manufacturing
facilities overseas



Business Structure



Domestic Business

75%

















International Business

25%















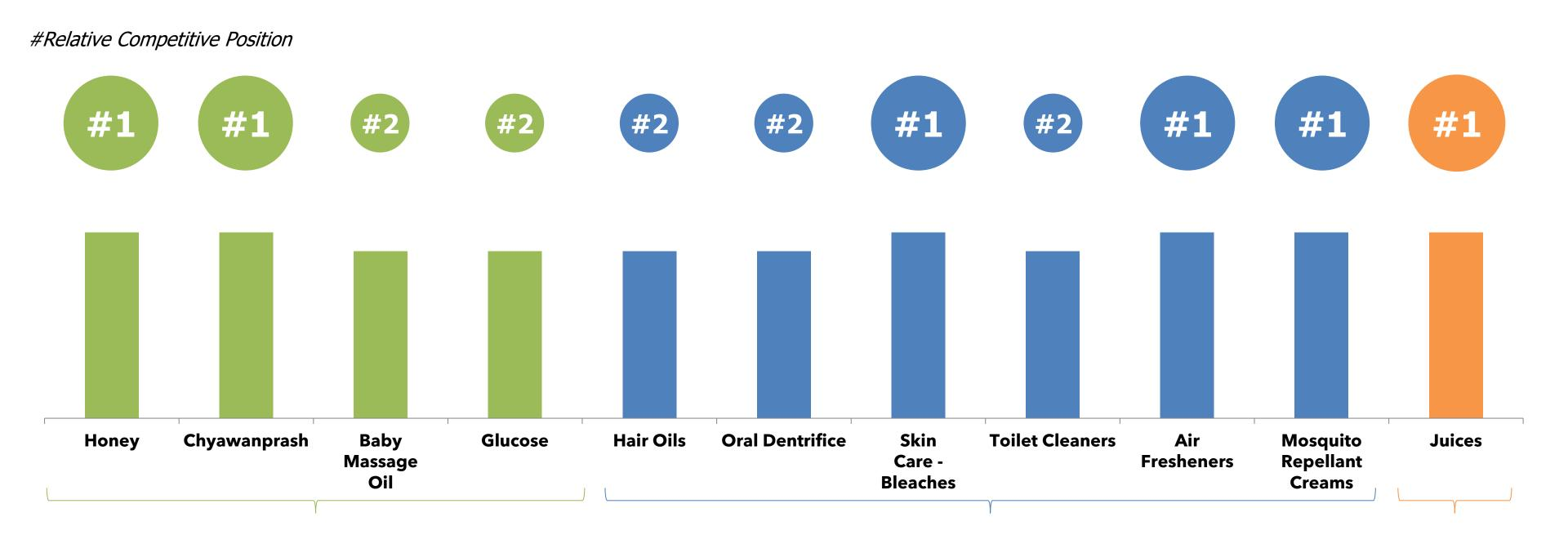


1 billion club brands

Revenue			Brands			
>1,500 cr	Real					
1,000-1,500 cr	Dabur RED PASTE	Amla Hair oil	Vatika- Naturals			
500-1,000 cr	Dabur	Chyawanprash				
	HAJMOLA	Ödonil Air Freshener	GIUCOSE-D ENERGY BOOST	Anmol	सरसों ऑवला केश तेल	Gulabari
100-500 cr (17 brands)	हार्टर लाटा _{व्यक्त}	Dabur Leil Tail	Dabur Babool TOOTHPASTE	Dabui	Herb I Toothpaste	Honitus **
	ODOMOS'	(fem.)	HOBBY	FORMEREY ORGANIC ROOT STIMULATOR	MESWAK TOOTHPASTE	Badshah

Market Leadership in Domestic Business

Leading position in key categories across verticals



Healthcare

Home and Personal Care

Foods

Market Leadership in International Business

	#1	#2	#3
Saudi Arabia	Hair Oil Hair Cream Hair Gel Hair Mask		Hair Serums Depilatories
Egypt	Hair Oil Hair Cream Hair Mask	Hair Gel	Hair Serums
United Arab Emirates	Hair Oils Hair Cream Hair Gel Hair Mask	Hair Serums Depilatories	Toothpaste



Agenda



Dabur - Brief Overview



FY23 & Q3 FY24 Performance Overview

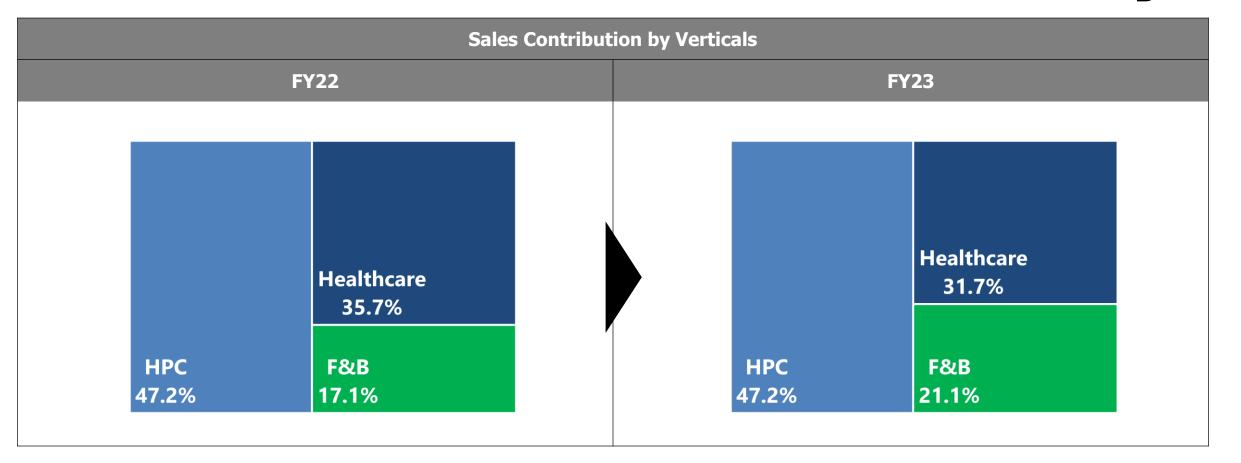


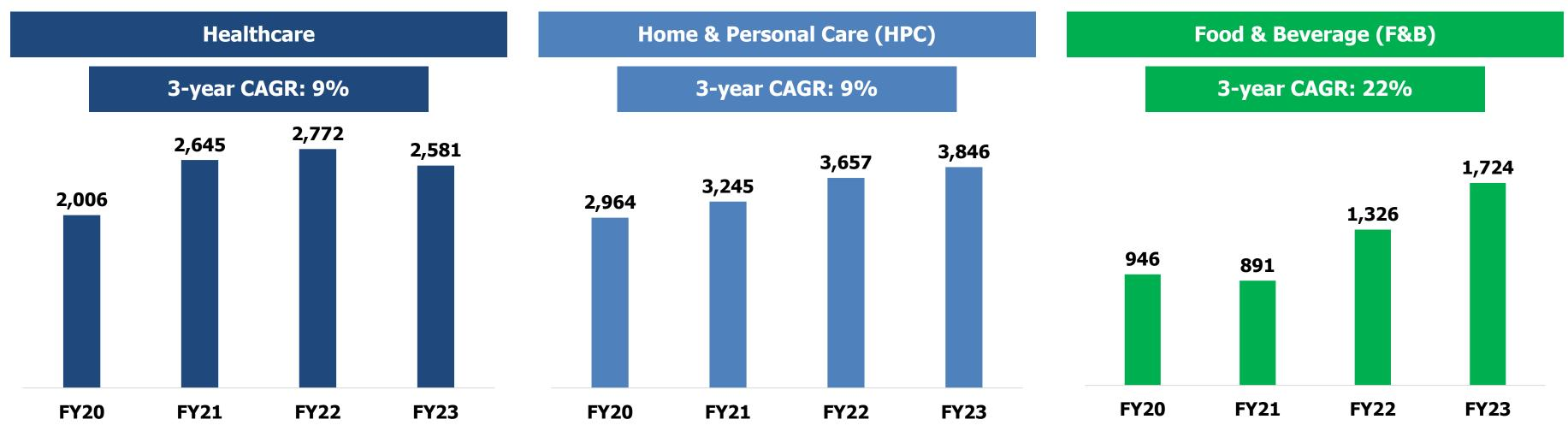
Strategic Pillars

FY23 | Performance Highlights

INR 2,164 cr	18.8%	INR 1,707 cr (PAT Margin: 14.8%)
Consol Operating Profit in FY23	Operating Profit Margin in FY23	Consol Profit in FY23
INR 8,684 cr	6.2%	11%
India Business crosses 8,500 cr to close the FY23 at	India Business Revenue Growth in FY23	India Revenue 3-year CAGR
INR 11,530 cr	5.9%	10%
Consol Revenue crosses INR 11,000 cr to close FY23 at	Consol Revenue Growth in FY23	Consol Revenue 3-year CAGR

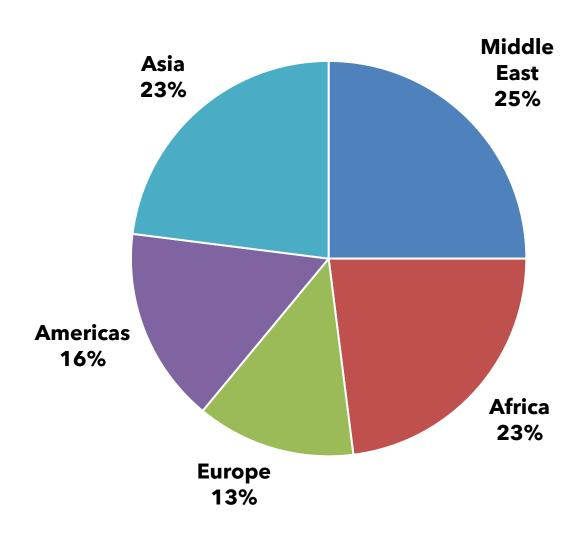
FY23 | Domestic FMCG Business Growth - By Verticals

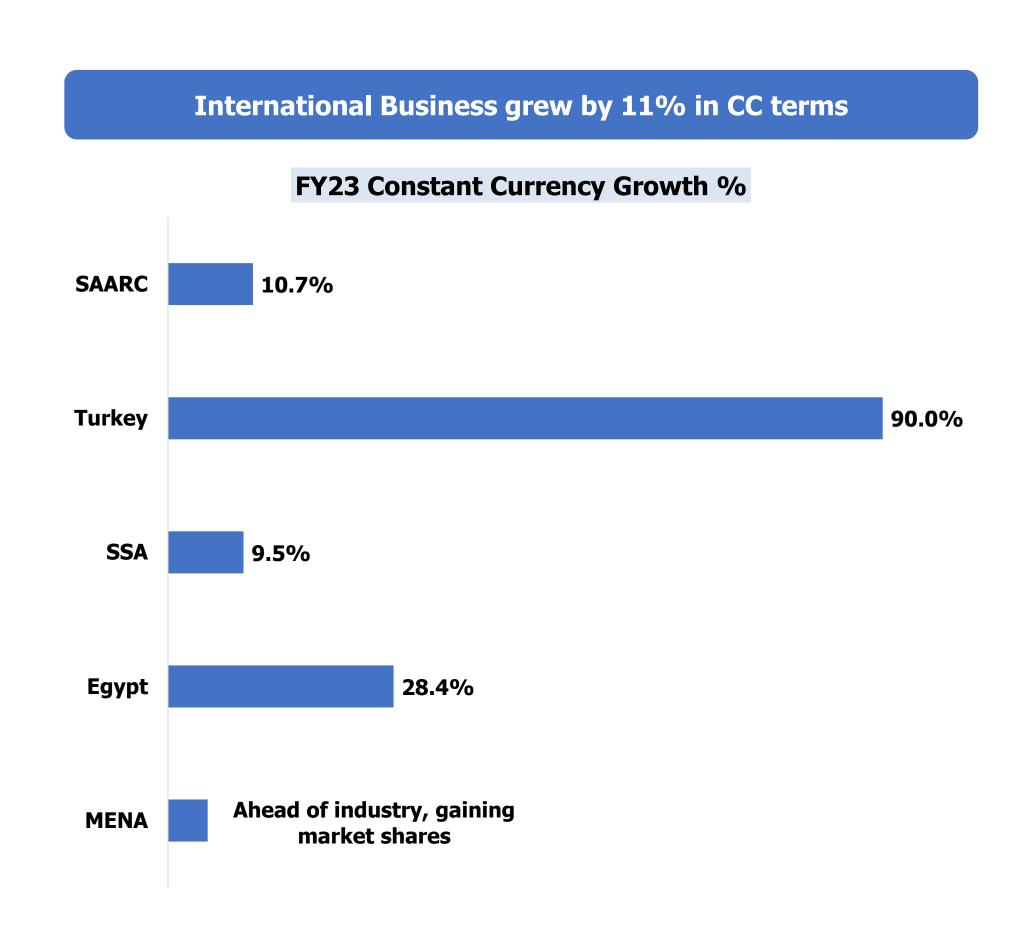




FY23 International Business – Performance Overview

International Business FY23 Revenue Breakdown

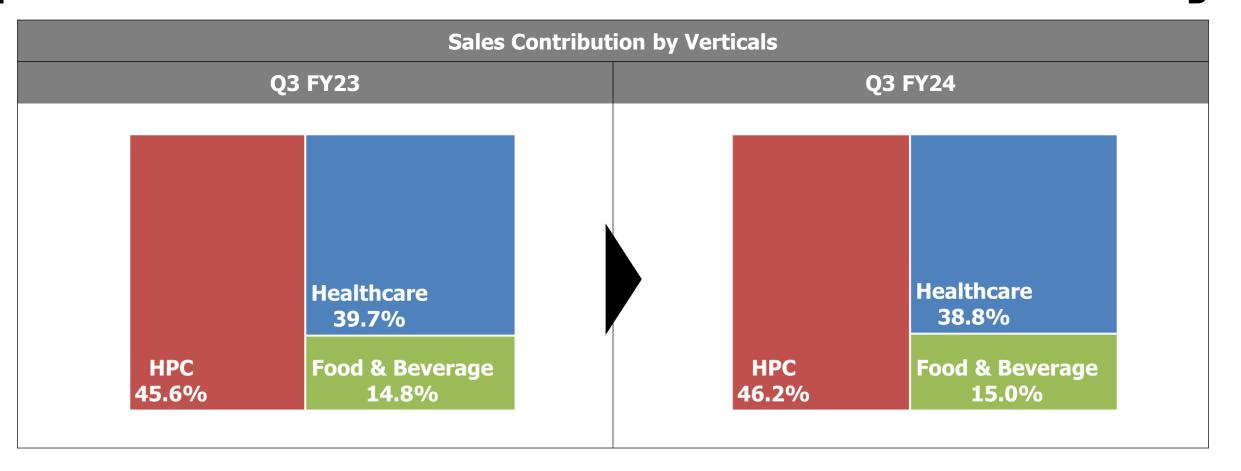


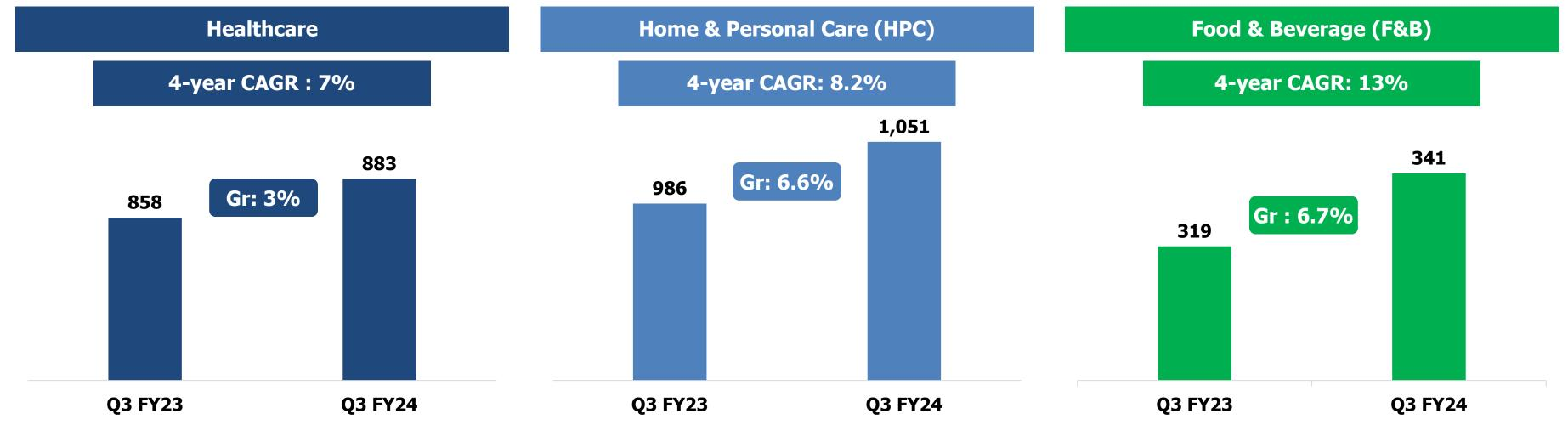


Q3 FY24 | Performance Highlights

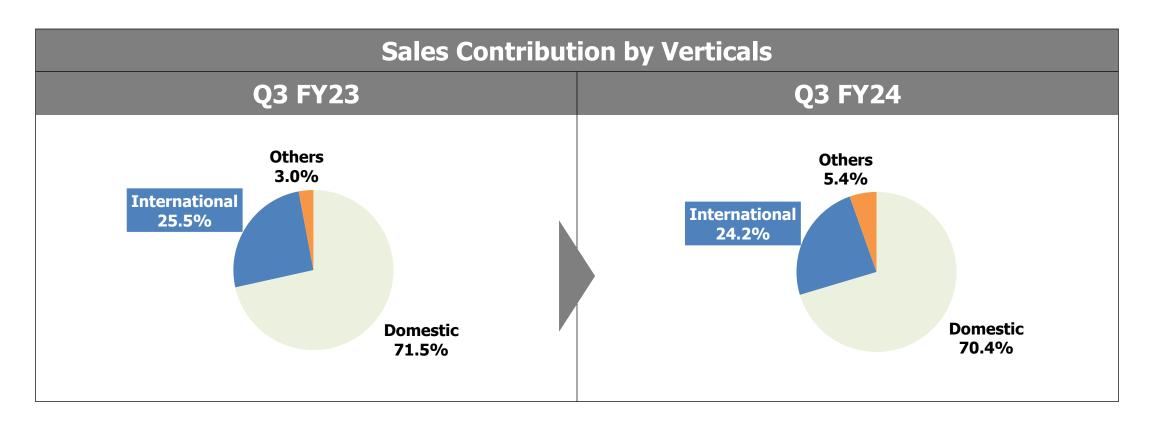
Consol Revenue crosses INR 3,000 cr to close Q3 at	Consol Revenue Growth	Consol Revenue 4-year CAGR
INR 3,255 cr	7% (CC growth of 9.6%)	8.5%
India Business Revenue	India Business Revenue Growth	India Revenue 4-year CAGR
INR 2,414 cr	5.1%	8.4%
Consol Operating Profit	Operating Profit Growth	Operating Profit Margin
INR 668 CT	9.5%	20.5% (50 bps increase)
Reported PAT after Minority	PAT Growth	Ex-Legal Cost & Badshah Amortization, PAT growth of
INR 514 cr	8%	15%

Q3 FY24 | Domestic FMCG Business Growth - By Verticals

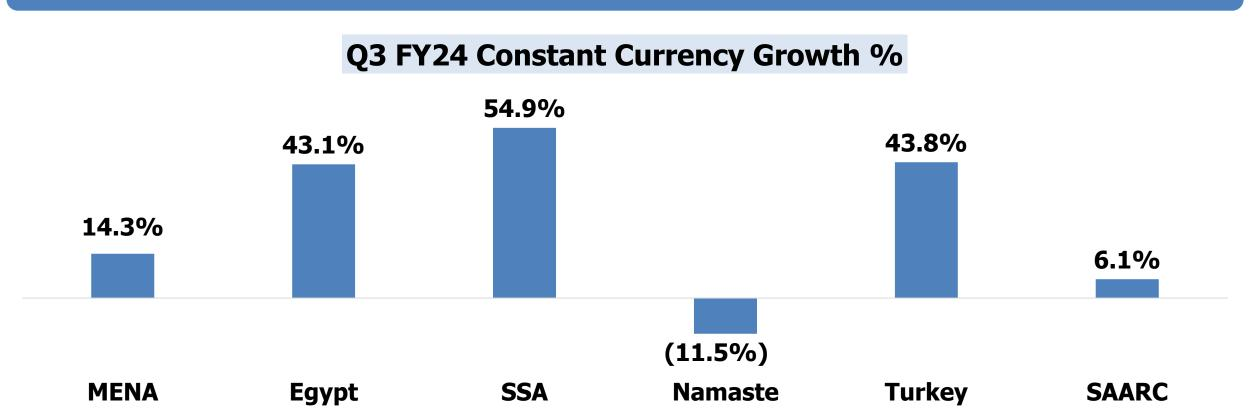




Q3 FY24 | International Business – Performance Overview



International Business grew by 11.7% in CC terms





Agenda



Dabur - Brief Overview

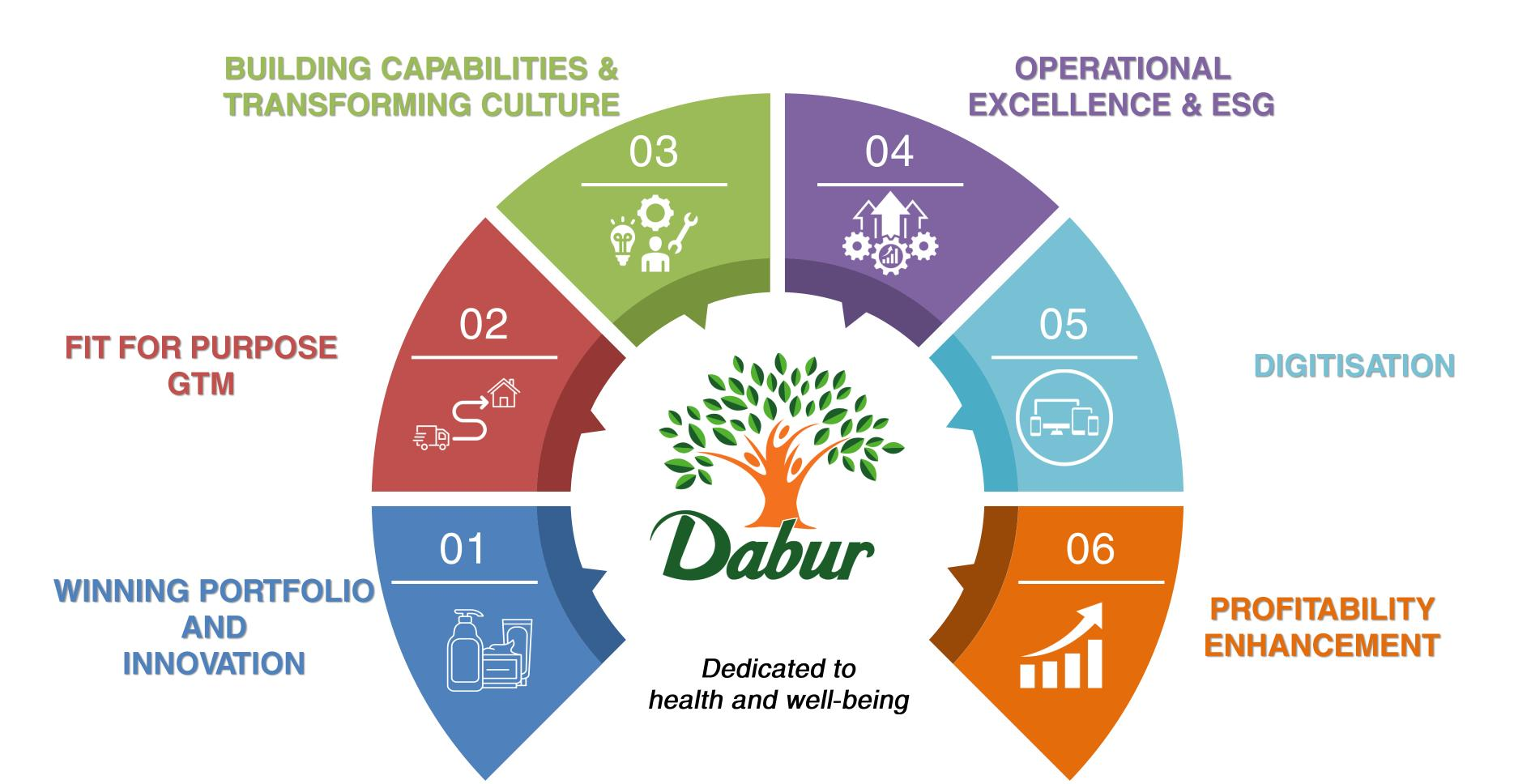


FY23 & Q3 FY24
Performance Overview

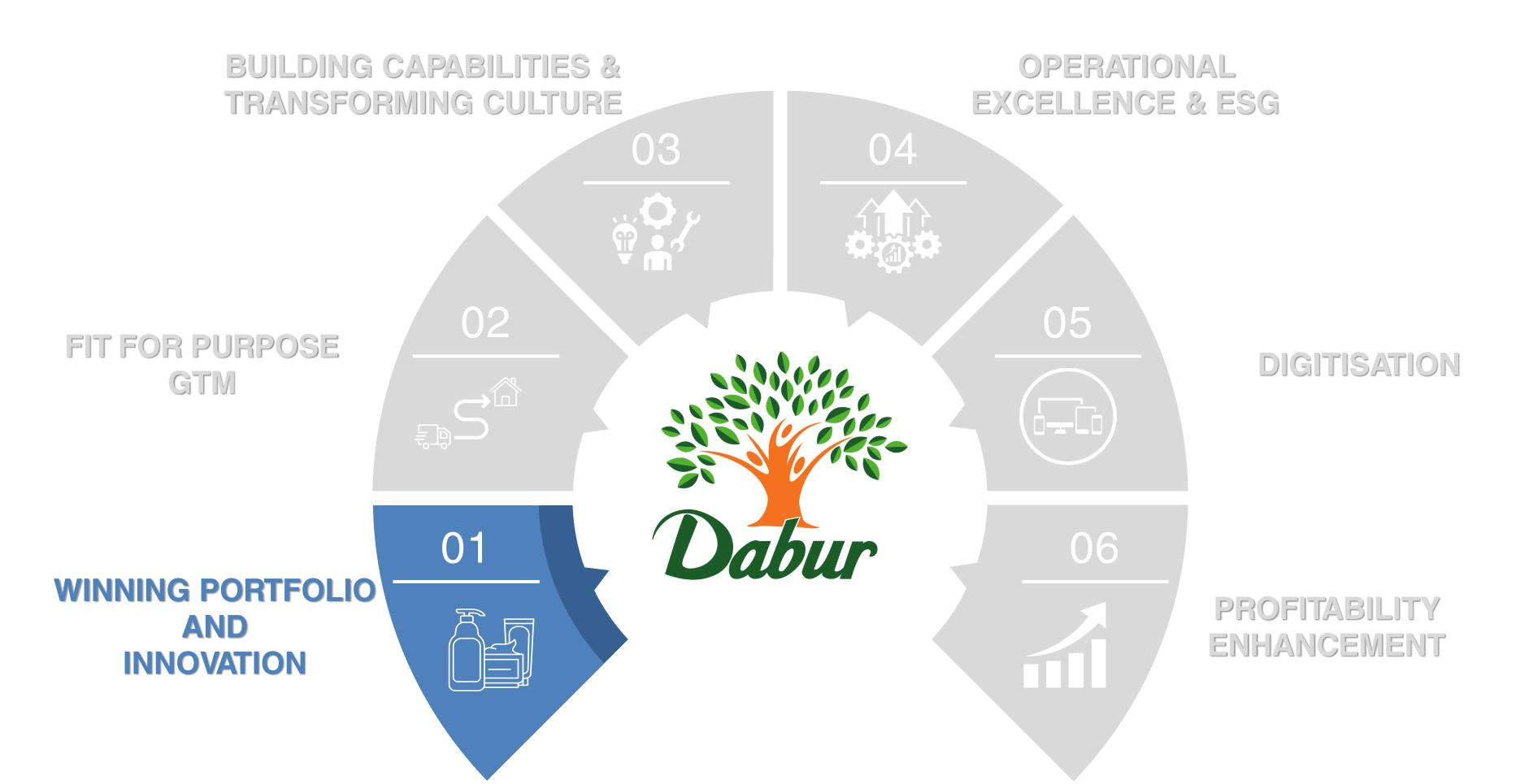


Strategic Pillars

Business Metamorphosis continues



Business Metamorphosis continues



WINNING PORTFOLIO AND INNOVATION FOR CHANGING INDIA



1



Restaging Core For Younger India

Stronger Scientific Claims

Dabur Amla:

2X

Stronger

Hair

World's No. 1 Hair Oil



Dabur Chyawanprash:

Strength to Fight 100+ Diseases

3x ImmunityScientifically Tested



Dabur Red Toothpaste:

3X Better
Gum care,
Plaque, Stainremoval



Stronger Scientific Claims

Increasing Relevance through New Age Formats

Aspirational Packaging

Dabur Lal Tail:

2X faster physical growth



Dabur Honitus:

Clinically tested Fast Relief

Starts Action on Cough from 15 mins



Odomos:

99.9%

Protection



Incr



Restaging Core For Younger India

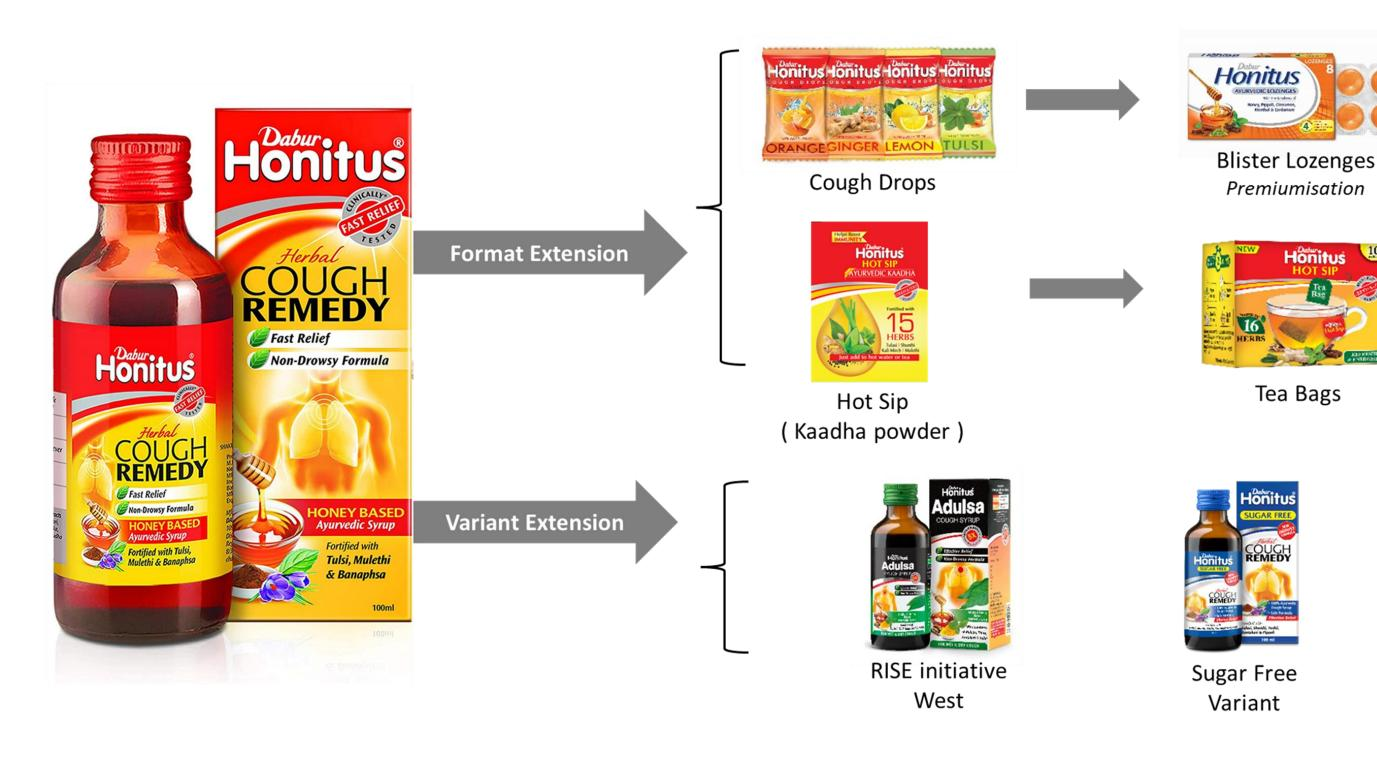
Stronger Scientific Claims

Increasing Relevance through New Age Formats

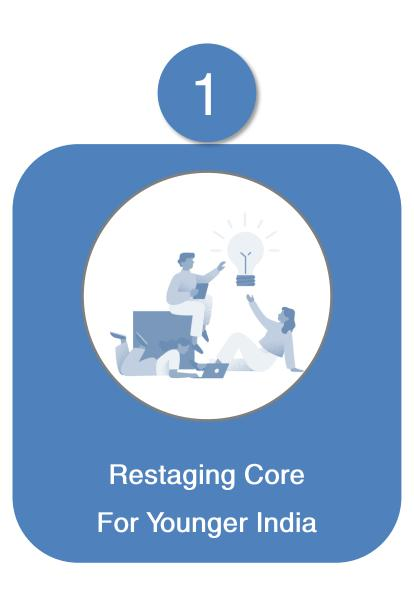
Aspirational Packaging

Increasing Relevance through New Age Formats





Increasing Relevance through New Age Formats

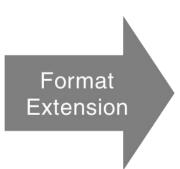


Stronger Scientific Claims

Increasing Relevance through New Age Formats

Aspirational Packaging













ODOMOS

WILLIAM MATTERIAL CORRESPONDED TO THE PROPERTY OF THE



Mosquito Repellent Gels

Fabric Roll on

Mosquito Repellent Lotions





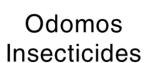
Odomos Naturals

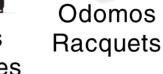












Restaging Core For Younger India

Stronger Scientific Claims

Increasing Relevance through New Age Formats

Aspirational Packaging

Aspirational Packaging









Aspirational Packaging







Stronger Scientific Claims

Increasing Relevance through New Age Formats

Aspirational Packaging





Transition from Power Brands to Power Platforms | F&B







Real Nectars Real V



Real Vitamin Boost



Real Aloe Power



Real Plant Based Drinks

Real Masala Range



Real Seeds/Superfoods



Real Mango Drink



Real PET

Real Milkshakes



Real Activ Coconut Water







Real Peanut Butter

Transition from Power Brands to Power Platforms | HPC









Red Bae Fresh Gel

Red Pulling Oil





















Amla Aloe Vera



Amla Kids













Neelibhringa21 Hair Oil







Transition from Power Brands to Power Platforms | Healthcare

















Health Variants

Organic Honey

Honey Tasties (Spreads)

Himalayan Honey









Chyawanprakash



DCPK Tablets



Gur Chyawanprash



Kesar Prash







Variants (Chatcola, Limcola)



Maha Candy (Albela Aam, **Chulbuli Imli, ChatCola)**

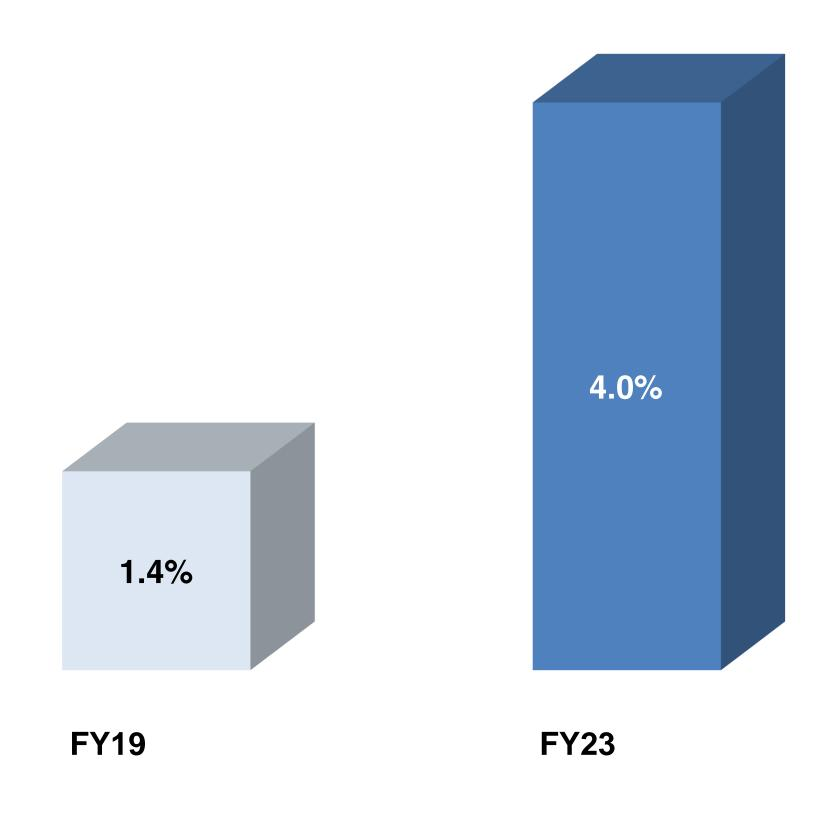


Amla Candy



Tingoli

Innovation Pace Has Picked Up



Scaling Existing Categories by Entry into New Adjacencies













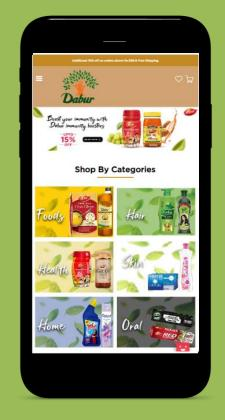
Digital continues to gain prominence

Spends towards digital increased to

31%

in FY23 (vs <10% in FY18)

Building a direct connect with consumers through DaburShop



New-age command center established for Social Listening



E-commerce business

built up in last few years, contributing to

~9% of the business (best in industry)

771

Digital Campaigns in FY23
leading to
3.4 bn Impressions &
1.4 bn Views

Programmatic spends at

74% in FY23

(vs <40% in FY20)

Partnering with

2,000+ influencers

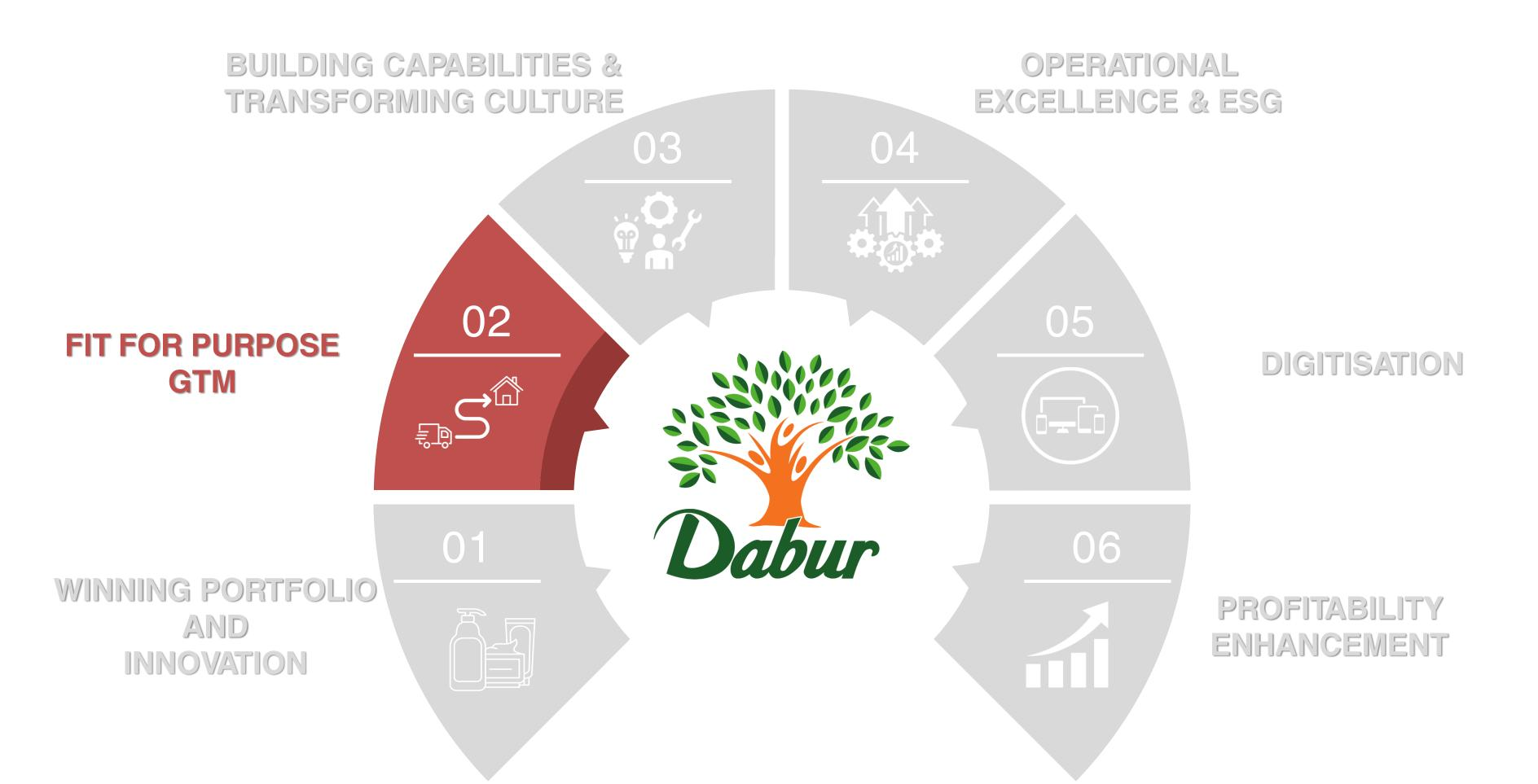
in India (221 MN Reach, 341 MN Views in FY23) 46 Awards





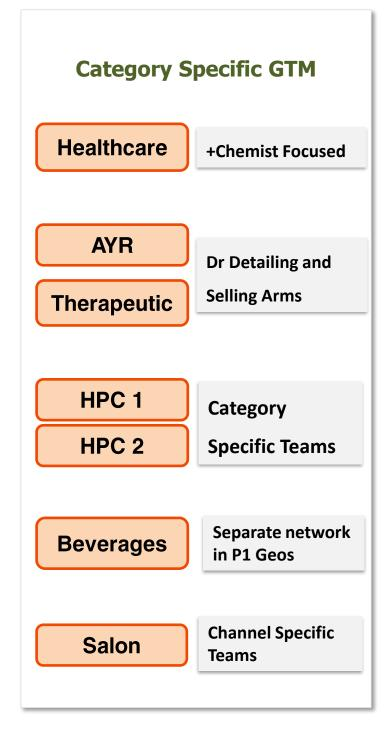


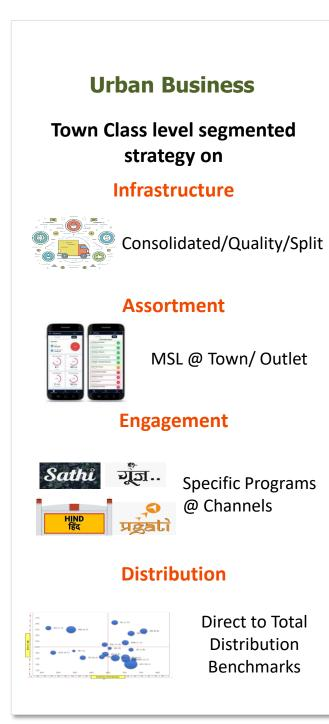
Business Metamorphosis continues



Fit for Purpose GTM

Ghar Ghar Dabur





Rural Expansion and Extraction Reaching Top 1 Lac Villages ~60% ~1+ lakh (17%) ~30% ~3+ lakh (50%) ~2+ lakh (33%) No. of villages (% of total villages) **VLEs for** deeper reach 18,700 Yodhas Appointed

Driving new age channels Operation model change to strengthen and bolster the Channels **Alternate Channels Head** MT & E-B2C Head E-B2B and C&C Head **Enterprise Head Increasing Salience of New-Age Channels FY19 FY23**

12%

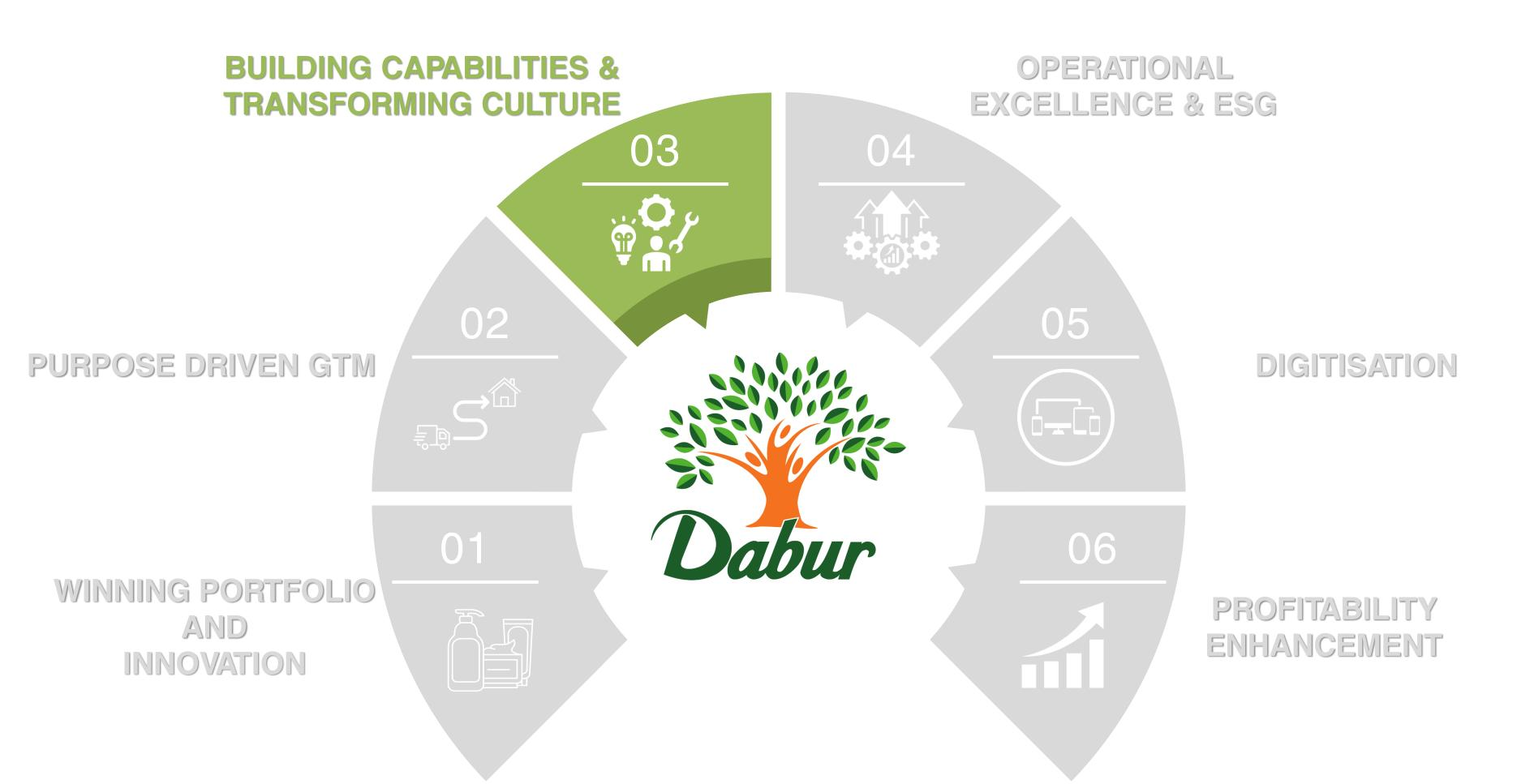
20%



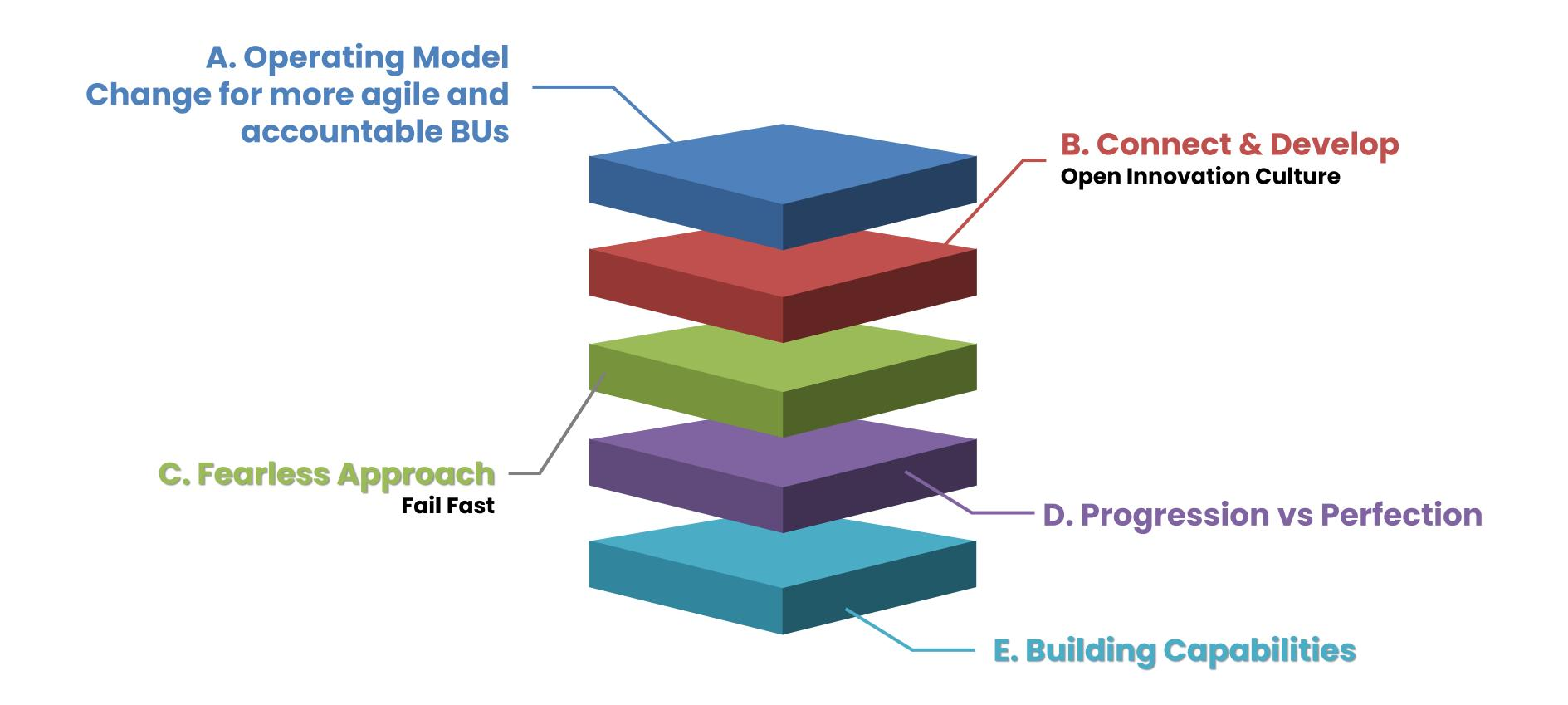
Distribution Expansion and Efficiency Improvement



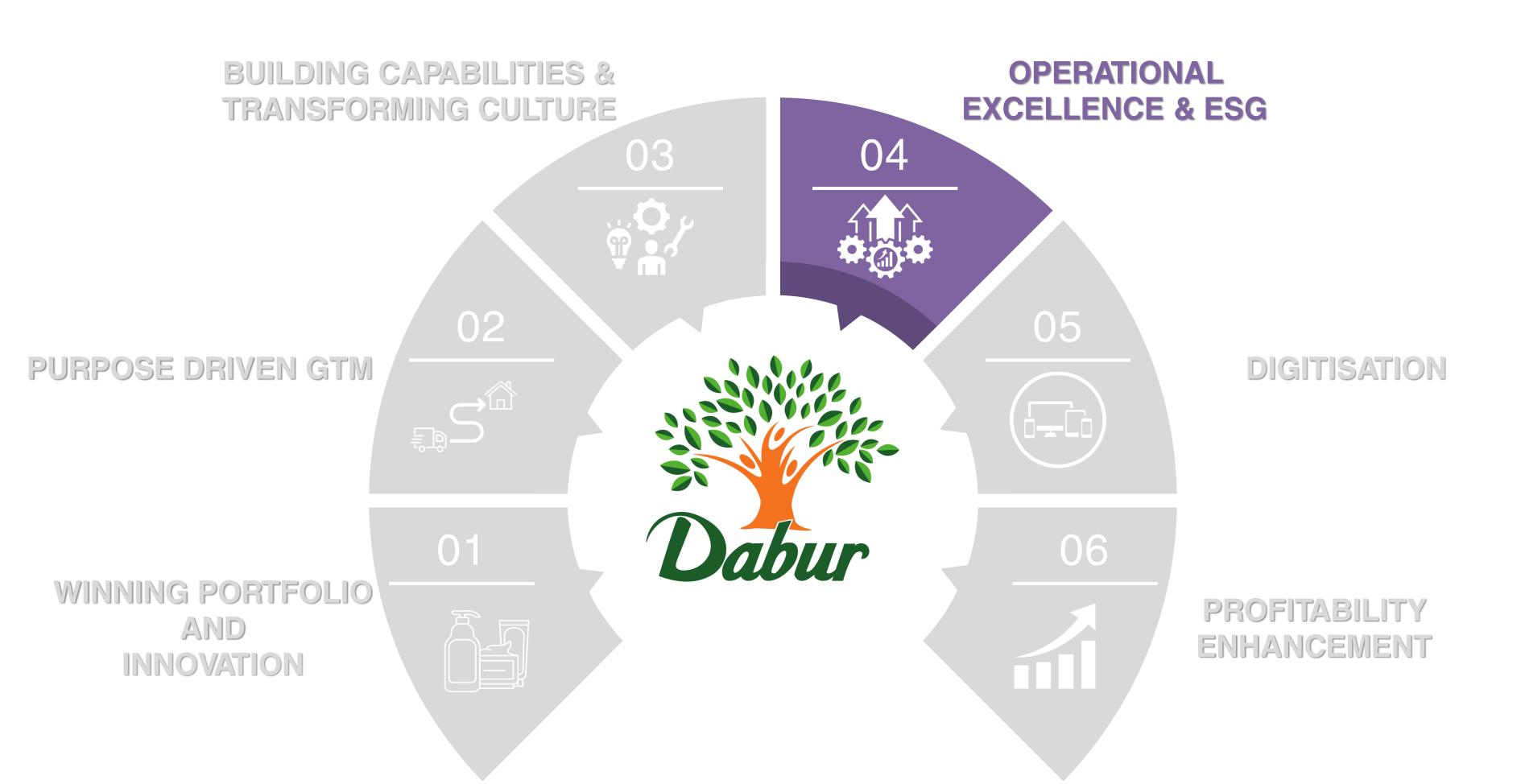
Business Metamorphosis continues



Transforming Culture & Building Capabilities




Business Metamorphosis continues



Dabur Operations | Digital, Disruptive, Diverse & Sustainable

Delivering Today & Transforming for a Brighter Tomorrow



Planning & Logistics	Procurement	Manufacturing
 Serving 3000+ distributors 8 million+ outlets 5000+ SKUs globally 	 Global sourcing network across 4 continents,15 countries 3000+ suppliers, 9,000 unique RM/PM 40%+ sourcing from micro/small vendors Sustainable and traceable sourcing 	 Spread across 3 continents 22 own manufacturing sites 60 contract mfg locations 60 mil+ cases yearly 3 billion+ eaches
Packaging Development	Corporate Quality Assurance	Biodiversity
NPD – Speed to Market	Continuous Improvement	• 2 nurseries and 26 satellite nurseries in India

and Nepal

farm land

• 24 million saplings annually produced

Working with 20,000 farmers & ~8,000 acres of

Customer Focus

First Time Right

Innovation

Cost Savings

Packaging Sustainability

Among the top FMCG companies in India with 140% improvement in DJSI score

Climate & Biodiversity



- Achieve Net Zero by 2045
- Coal Free operations since Aug'23
- 7,731 acres under cultivation of medicinal herbs in FY23

Circular Economy



100% Plastic positivity achieved in FY23

Sustainable Sourcing



Ensure zero deforestation of high-risk materials by FY26

Governance



- 100% Independent Audit Committee
- 5 out of 6 Committees are led by Independent Directors
- ESG committee was formed in FY23, Independent Director inducted as member
- Published Integrated Report (IR) and Business Responsibility and Sustainability Report (BRSR) of FY23 (available on website)

Energy & Water



- 50% of the total energy consumed in operations is from renewable sources
- Reduced Water Intensity (KL/MT) by 22% vs FY19

Diversity



- Board's Gender Diversity improves from 7% to 14% (2 women directors effective 1st June 2023)
- Targeting 18% gender diversity at managerial levels by FY28

Social Impact



- 2.76 mn beneficiaries of CSR projects in FY23
- 9,653 farmers engaged in cultivation of herbs
- 11,220 beekeepers engaged

Entered S&P Sustainability Yearbook

Dabur India Limited

Personal Products

Sustainability Yearbook Member

S&P Global Corporate Sustainability Assessment (CSA) Score 2023

S&P Global CSA Score 2023: 72/100

Score date: February 7, 2024

The S&P Global Corporate Sustainability Assessment (CSA) Score is the S&P Global ESG Score without the inclusion of any modelling approaches. Position and scores are industry specific and reflect exclusion screening criteria. Learn more at https://www.spglobal.com/esg/csa/yearbook/methodology/

S&P Global



"Industry Mover" in Personal Products Industry as per S&P

Dabur India Limited

Personal Products

Industry Mover

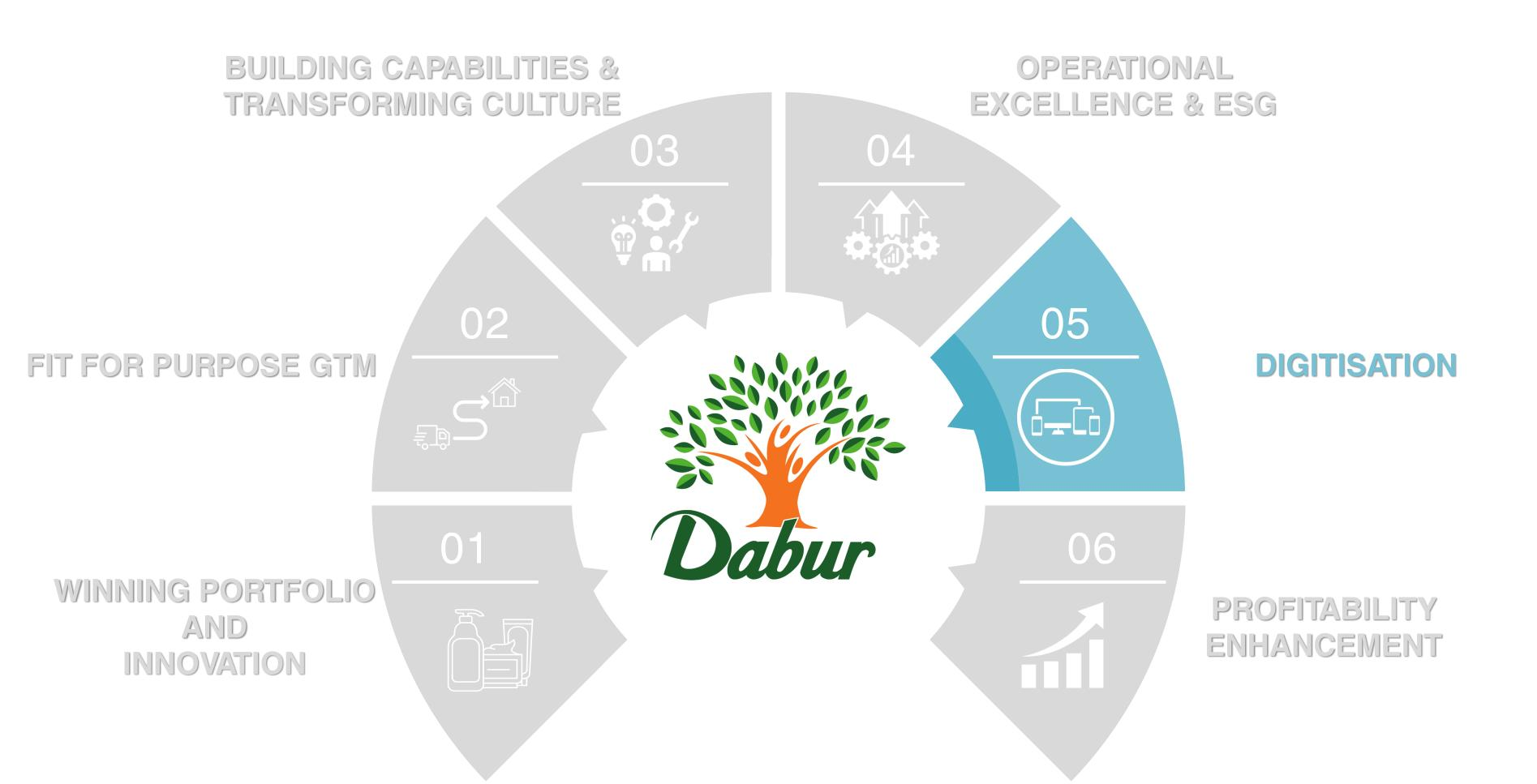
S&P Global Corporate Sustainability Assessment (CSA) Score 2023

S&P Global CSA Score 2023: 72/100
Score date: February 7, 2024
The S&P Global Corporate Sustainability Assessment (CSA) Score is the S&P Global ESG Score without the inclusion of any modelling approaches.
Position and scores are industry specific and reflect exclusion screening criteria.
Learn more at https://www.spglobal.com/esg/csa/yearbook/methodology/





Business Metamorphosis continues



Dabur Tech for Digital Transformation

Company

Leveraging AI to capture business insights



- Using AI to get predictive and prescriptive business insights
- Al enabled supply chain planning process

Factory

Industrial IOT



- Asset Management improvement
 - Préventive Maintenance.
 - Compliance & performance Monitoring.
- Safety first Tech enabled safety monitoring system.

Distribution

Customer Engagement



- Drive salesmen efficiencies, Improve data visibility of Rural Sub – Stockist and PJP Compliance
- Improve Retailer engagement thru direct order taking capability, scheme visibility, gamification, real time nudges.
- Real time secondary sales data visibility to improve decision making.

Consumer

Consumer Engagement



- Decode Dabur consumers & create customized marketing campaigns to strengthen the marketing funnel..
- Streamline content creation, distribution & storage. Enhancing brand consistency, compliance, and consumer engagement.
- Boosting digital media operational efficiency and effectiveness.

Value Chain

- Implemented Data Lake and now generating predictive and prescriptive business insights
- Supply chain planning process is now leveraging AI based insights based on multivariate analysis (vs linear in the past)
- Implemented TMS to improve service levels, fill rates, capacity utilization and TAT

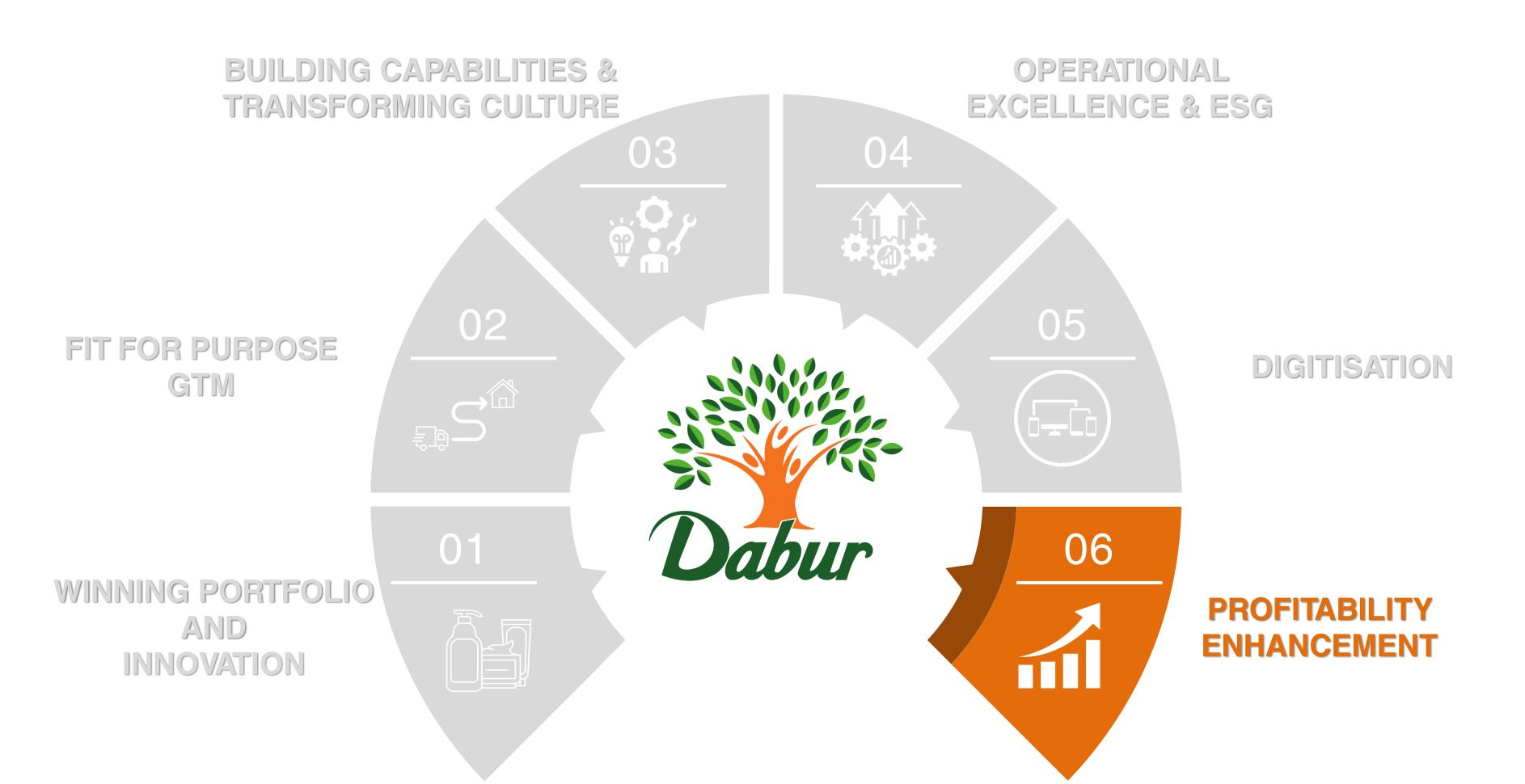
- Preventive maintenance using AI/ML helped in >1% improvement in OEE and VoH.
- 2.5x increase in safety reporting.
 Prevent accidents and improve safe behavior
- Implemented DFOS (Digital Factory OS) to capture real time factory data (vs manual earlier)
- eWMS (ASRS) in warehouses implemented.

- Sales Analytics: Provide operational sales analytics. E.g. chain off take etc.
- Suggested Orders: Guided selling opportunities at store level, using secondary sales data.
- Integrated cloud-based sales platform for real time sec sales reporting.
- Shelf & Display Optimization* using image analytics (computer vision)
- Retailer app Pilot at 20k retailer with 40% engagement. Target 50k by EoY.
- Rural sales platform SMDMS app
 pilot launched for ~500 sub-stockist.

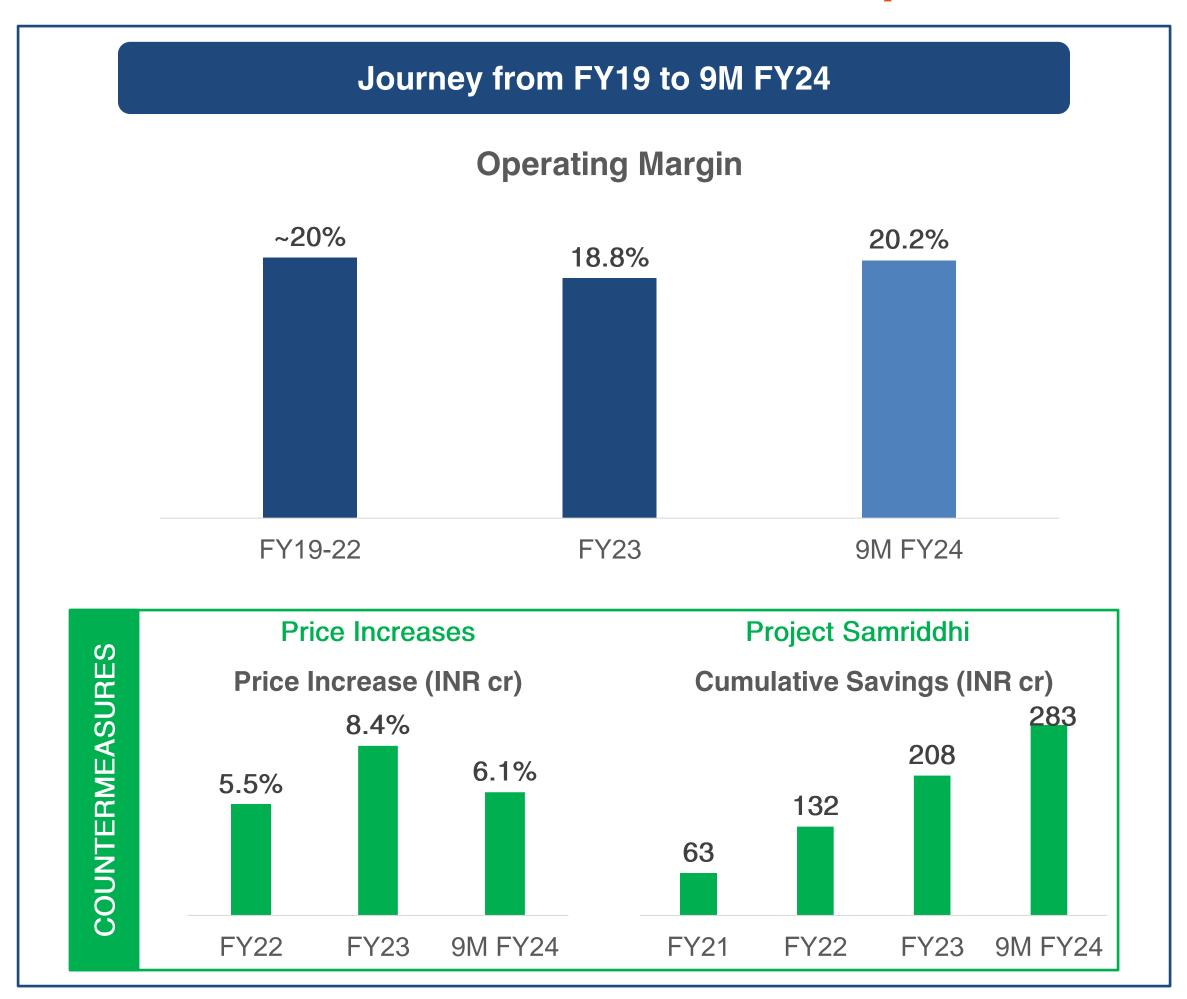
- Programmatic spends increased to ~70% (vs<40% in FY20)
- Data driven consumer segmentation and target marketing using 1P data.
- Digital Asset 360 creatives based on consumer behavior/ interest.
- Digital Shelf Analytics actionable digital shelf intelligence.
- Digital media management & automation – PPC optimization at scale
- Generative AI based platform to discover consumer insights

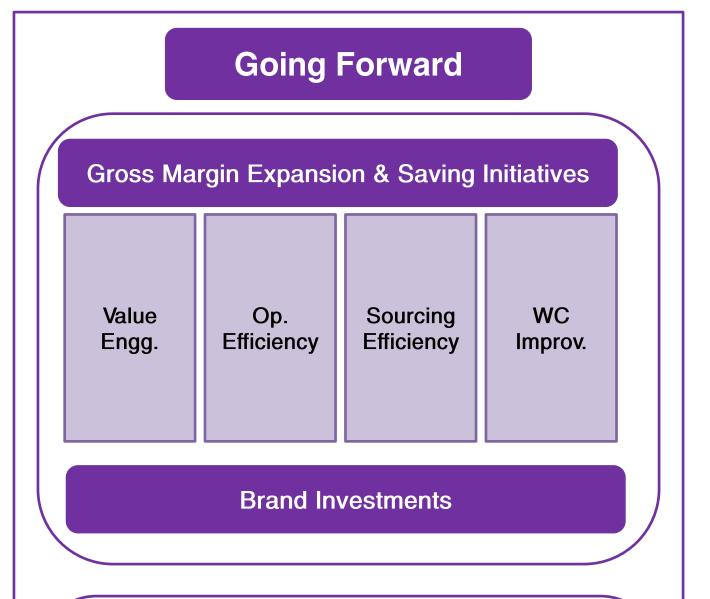


Business Metamorphosis continues



Profitability Enhancement






Medium to Long Term

Journey towards 20%+ Operating Margin



Adpro to revenue ratio in the 8-10% range

Business Metamorphosis continues









HAJMOLA°



Thank You















Swad Sugandh ka Raja

